

Presenters



Kim Darke-Miller Strategic Account Manager Chicago, IL



Morgan Butts
Sr. Product Line Manager
Franklin Park, IL



Agenda

- Soap dispenser types
- Soap refill types
- Comparison criteria for decision making
- Sink options
- Installation and warranty considerations
- Soap dispenser trends and inspiration



Soap Dispenser Types

Mounting Type

- Wall
- Deck
- Integrated

Activation Type

- Sensor
- Manual

Fill Type

- Below-deck
- Top-fill



Shown: Sloan <u>DSG-84000</u> Sink in Corian Glacier White with Laminated Cabinet Enclosure and <u>EBF-85</u> Faucet and <u>ESD-800</u> Soap Dispenser



Mounting Type

- Wall
 - Low cost
 - Ease of cleaning
- Integrated
- Deck-mount
 - More attractive design
 - Less cluttered look
 - Vandal resistance
 - Less water and cleaner soap drips



Shown: Sloan <u>DSVR-83000</u> Vessel Sink with Corian Linen Countertop and Laminated Cabinet Enclosure with BASYS EFX-200 Faucet and Wall-Mounted GOJO Soap Dispenser



Activation

- Manual vs. Sensor
- Battery
- Hardwired (outlet needed)
 - Plug in
 - Hardwired
- Battery/hardwired
- Daisy chain



Shown: Sloan <u>DSG-82000</u> Gradient sink in Corian Blue Pebble with <u>BASYS EFX-250</u> Faucet, <u>ESD-400</u> Soap Dispenser and BASYS Hand Dryer all in PVD Graphite. In mirror HYB-7000 Wall-Hung Urinal.



Faucet & Soap Dispenser Combinations

- Ease of specification
- Can be purchased as a set or mix and match
- Separately available in special finishes

















Sloan (SF) Faucet Series Pairing

- Dependable performance for cost-driven applications
- The rugged and dependable <u>SF Series</u>
 delivers reliability and easy installation
 without sacrificing style, performance, or
 ease of maintenance.

Features and benefits:

- Below-deck controls
- Power options include battery and hardwired with battery backup



Shown: SloanStone <u>ELS-41000</u> Sink in Sand (SS) with <u>SF-2100</u> Faucet and <u>ESD-2100</u> Soap Dispenser




Optima (EBF, ETF and EAF) Faucet Series Pairings

- Reliable, built to last
- With 5 designs available with matching soap dispenser pairings, there's a sense of style for any application

Features and benefits:

- Control box and <u>Sloan Connect</u> smartphone app
- Above and below deck access
- Some units available in <u>special</u> <u>finishes</u>
- Battery, solar, hardwired, and turbine power options











BASYS (EFX) Faucet Series Pairing

<u>BASYS</u> is centered on a robust system of shared features and components. This fundamentally different approach revolutionized the commercial plumbing industry by streamlining service and advancing the user experience.

Features and benefits:

- Above-deck access to key components
- Interchangeable crowns on faucets
- Battery, solar, hardwired, and turbine power options
- Available in <u>special finishes</u>
- <u>Custom engravings</u> available for faucets







Special Finishes

- The finishing touch to any commercial restroom
- We've created a range of <u>special finishes</u> for every environment, including graphite, brushed nickel, brushed stainless, and polished brass, in addition to our standard polished chrome
- Sloan's proprietary Physical Vapor Deposition (PVD) special finish process enhances our products' resistance to chemicals and abrasion by bonding the finish at the molecular level. When compared to powder coating or immersion processes that are typically used, the durability of PVD ensures a long-lasting finish that will stand up to commercial use.





Special Finishes

- Inventory program Some units available in inventory with no MOQ. The units have on average a 30% mark up over those same items in chrome
- Specials Large MOQ, long lead time (+12 weeks)



Shown: Sloan <u>DSWD-82000</u> Weir Deck with Individual Basins and laminated cabinet enclosure. With <u>EAF-275-ISM</u> Faucet and <u>ESD-2000</u> Soap Dispenser both in <u>PVDBN Brushed Nickel Finish</u>.



Finishes for a Full Range of Products

- From faucets to soap dispensers, flushometers to hand dryers, Sloan offers a full range of products in special finishes to give architects and designers the tools they need to unify their design with one cohesive aesthetic
- All products are available in standard polished chrome finish
- For a full listing of products available in special finishes, visit <u>our website</u>







Liquid vs. Foam

- Foam and liquid the two options for commercial applications
- Benefits of foam soap
 - Restroom users like the feel of the soap
 - Rinses cleaner to reduce drain maintenance
 - Reduces drips, stains and clogs
 - Less solids than liquid soaps
 - 10% less water used during hand wash process

https://www.gojo.com/en/Newsroom/Blog/2014/Liquid-Soap-Water-Savings-Battle




Shown: Sloan <u>DSOF-82000</u> Open Front Sink with <u>EFX-250</u> Faucet and <u>ESD-500</u> Soap Dispenser both in PVDPB Polished Brass Finish.



Liquid vs. Foam

Sloan GOJO Soap Refills

- No color, no scent foam refill
- Fully recyclable PET style bottle that uses 30% less material than HDPE versions of the same size
- Durable bottle for commercial applications
- 2 Size options 1.5L and 2.3L
- Usage 1ml per use
- Refills available from Sloan and GOJO distributors





Usage

Soap bottle usage

- Office building
 - typically 6L of soap per year
 - (4 small bottles, 2.6 large bottles)
- High traffic (train station)
 - 35L of soap per year
 - (23 small bottles, 15 large bottles)
- Continuous usage (Vegas)
 - 100L of soap per year
 - (67 small bottles, 43.5 large bottles)







Who is GOJO?

- Family-owned business since 1946
- Based in Akron, OH
- The GOJO Purpose: Saving Lives and Making Life Better Through Well-Being Solutions
- Invented:
 - First waterless heavy duty hand cleaner
 - First portion-controlled soap dispenser
 - PURELL® Instant Hand Sanitizer







Closed vs. Open Systems

U.S. Centers for Disease Control and Prevention (CDC), Health Canada and the World Health Organization (WHO) have all recognized the bacterial contamination risk of "topping up" refillable bulk soap dispensers and have issues guidelines against it. (2,5,6)

Bulk System	Closed System
Time and Effort pouring from Jug. Messy Pour, cleanup required	Easy and fast change out of refills
Permanent nozzles clog easily and block soap from coming out	Fresh nozzle with each refill, no maintenance required
1 out of every 4 refillable bulk dispensers are contaminated with unsafe levels of bacteria, leaving hands with up to 25 times more germs after washing than before(4)	Each soap cartridge is factory- sealed to lock out germs, and each includes a fresh nozzle

^{2.} Health Canada Guidance Document for Human-Use Antiseptic Drugs. December 2009. pg 32.



Chattman M, Maxwell S, Gerba C. 2011. Occurrence of heterotrophic and coliform bacteria in liquid hand soaps from bulk refillable dispensers in public facilities. J Environ Health. 73(7):26-29.

Zapka C, Campbell E, Maxwell S, Gerba C, Dolan M, Arbogast J, Macinga D. 2011. Bacterial hand contamination and transfer after use of contaminated bulk-soap-refillable dispensers. Appl Environ Microbiol. 77(9):2898-2904.

Centers for Disease Control and Prevention. Guideline for Hand Hygiene in Health-Care Settings: Recommendations of the Healthcare Infection Control Practices Advisory Committee and the HICPAC/SHEA/APIC/IDSA Hand Hygiene Task Force. Morbidity and Mortality Weekly Report. October 25, 2002 / Vol. 51 / No. RR-16. Accessed at http://www.cdc.gov/handhygiene/Guidelines.html on May 18, 2010.

^{6.} World Health Organization (2009) WHO Guidelines on Hand Hygiene in Health Care. Geneva, Switzerland: World Health Organization Press.

WELL Building Standard

- "Since liquid soap in bulk refillable dispensers is prone to bacterial contamination, utilizing sealed liquid soap cartridges reduces the possibility for bacterial contamination and significantly reduces bacteria on hands whereas contaminated refillable dispensers increase bacteria on hands after handwashing. Hand washing sinks should also provide sufficient room for washing one's hands without touching the sink sides, to prevent possible recontamination."
- Liquid soap in dispensers with disposable and sealed soap cartridges

https://standard.wellcertified.com/nourishment/hand-washing



Shown: SloanStone <u>ELRF-81000</u> Round Front Sink with <u>EBF-650</u> Faucet and <u>ESD-600</u> Soap Dispenser, <u>Royal 111 ESS</u> Flushometer with <u>ST-2459</u> Wall-Hung Water Closet



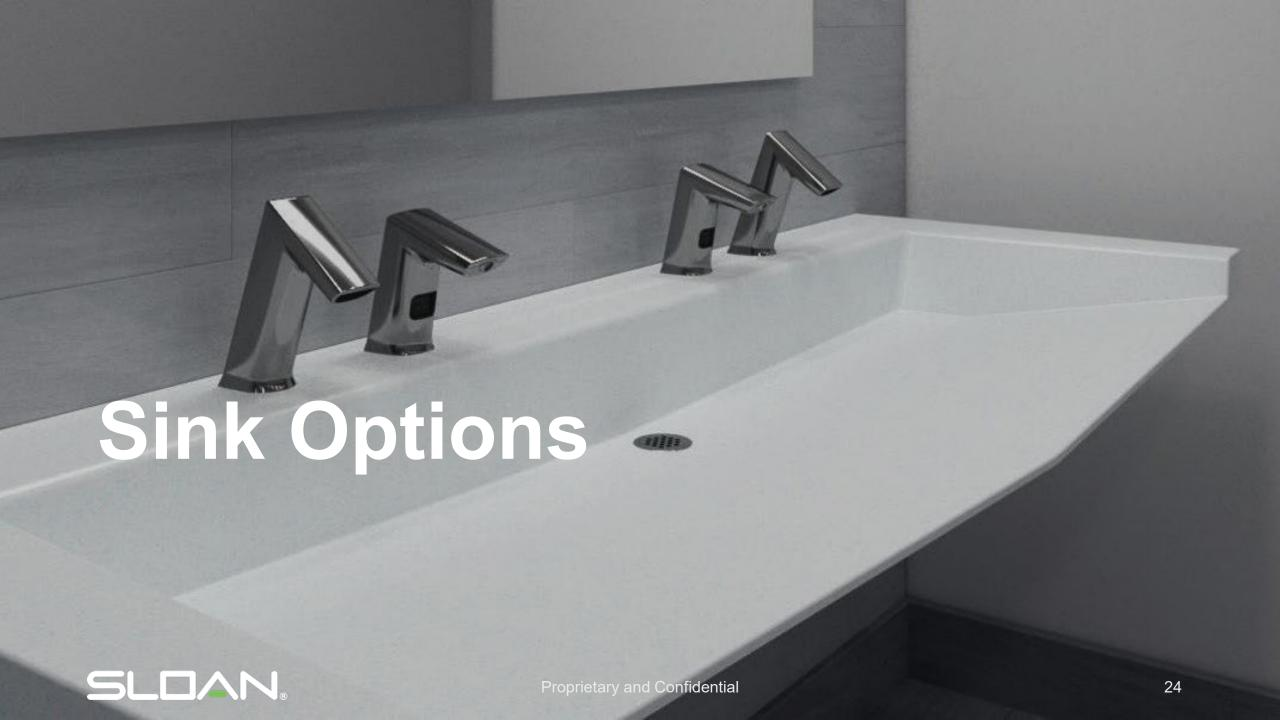


Comparison Criteria

- Soap type (foam vs. liquid)
- Price per actuation (\$0.01)
- Closed system no contamination
- Superior aesthetics
- Superior design zinc spout with commercial testing
- Refill included
- Dispenser price







Sink Options

Vitreous china

Pre-molded hole options

Solid surface

- Integrated
- On-deck

Quartz or natural stone

On-deck

For on-deck options – enclosure styles available to limit access to refill bottle



Shown: <u>SS-3065</u> Wall-Mounted Ledgeback Vitreous China Lavatory with <u>SF-2300</u> Faucet and Wall-Mounted GOJO Soap Dispenser



Sink Options

Vitreous china

Pre-molded hole options

Solid surface

- Integrated
- On-deck

Quartz or natural stone

On-deck

For on-deck options — enclosure styles available to limit access to refill bottle



Shown: SloanStone EW-72000 Sink with Integrated Faucet and Soap Dispenser in White



Sink Options

Vitreous china

Pre-molded hole options

Solid surface

- Integrated
- On-deck

Quartz or natural stone

On-deck

For on-deck options – enclosure styles available to limit access to refill bottle



Shown: <u>CX 8158</u> Sensor Flushometer with <u>ST-2469</u> Water Closet, <u>AER-DEC Integrated Sink System</u> with BASYS <u>EFX-250</u> Sensor Faucet, <u>ESD-500</u> Soap Dispenser, and BASYS Hand Dryer (for AER-DEC only) in PVDGR Graphite Finish.





Installation Considerations

Installation

- Free area under the sink for the motor, refill bottle and easy access for change outs
- Sink thickness typically 2" or less
- Custom sinks trough thickness and reach access





Sink Considerations

 Small bowls can create double actuation





Troubleshooting and Warranty

- Troubleshooting
 - Step 1 Power to the unit
 - Step 2 Soap
- Warranty
 - If non-Sloan soap used, warranty will be void



Shown: SloanStone <u>ELWF-82000</u> Waterfall Sink in Matrix Light Grey with <u>EAF-200</u> Faucet and ESD-2000 Soap Dispenser.



Soap Dispenser Trends

- Hand washing becoming even more critical focus throughout the world
- Manual to sensor retrofits and spec updates growing
- Hand washing outside of the restroom
- Top-fill closed soap system



Shown: <u>DSG-81000</u> Gradient Sink with <u>EAF-250</u> Faucet and <u>ESD-2000</u> Soap Dispenser, <u>G2 8186</u> Sensor Flushometer with SU-7409 Designer Urinal, Sloan Optima Air Hand Dryer






O'Hare Airport

• Sink: AER-DEC

• Material: Corian Arctic Ice

- Mounting: Laminated cabinet style enclosure with Applewood Dark Octolam
- Featuring: <u>BASYS</u> style faucet, soap dispenser, and hand dryer in chrome finish, 2-height design, individual basins, and baby changing stations
- O'Hare International Airport is located in Chicago, IL






Westfield Annapolis Mall

• Sink: AER-DEC

• Material: Corian Limestone Prima

 Mounting: Stainless steel angled enclosure with vertical pullout cabinet style trash enclosures in Octolam Selva Cremoso

- Featuring: <u>BASYS</u> style faucet, soap dispenser, and hand dryer in <u>Polished Brass</u> finish, trash holes, and paper towel dispenser holes
- Showcasing: Special finishes
- Westfield Annapolis is a shopping mall with 192 stores near Annapolis, Maryland





Chase Center

- Sink: <u>Designer Series Gradient (DSG)</u>
- Material: Corian Natural Gray
- Mounting: Angled brackets
- Featuring: Optima <u>EAF-250-ISM</u> faucets and matching <u>ESD-2000</u> soap dispensers in <u>Brushed</u> <u>Nickel finish</u>
- Showcasing: Special finishes, faucet-soap dispenser pairing
- Home to the Golden State Warriors, the arena hosts concerts and events as a sports and entertainment hub in San Francisco, California.





Cornerstone Center

- Featuring: Sloan <u>SF-2200</u> faucet and Optima <u>ESD-700</u> soap dispenser
- Showcasing: Faucet-soap dispenser pairing
- The Cornerstone Center of LaSalle Street Church hosts a wide range of events and programs to cater to its various demographics, including counseling meetings and food drives, women's Bible study, weddings, and movie nights for local children










Additional Resources

- Learn More about Sloan Soap Dispensers
- Soap Dispenser Selector
- Faucet and Soap Combo Sell Sheet
- Faucet and Soap Combo Selector
- Sloan Sinks
- Case Studies
- Infographics
- Videos
- Continuing Education
- Faucet Finder
- Flushometer Finder
- History of Sloan
- Sloan's Weekly Blog







Upcoming Sloan Training Webinars





Sloan Sensor 101 Installation, Start-Up, Function and Troubleshooting



June 25th

Commercial Restroom Products and ADA Compliance



Upcoming Sloan Training Webinars



July 2nd

Flushometer Care and Maintenance Part 1 – Manual Diaphragm Units



July 9th

Power Supply Options and Installation Recommendations for Sloan Sensor Faucets



July 16th

Sustainability and Sloan Commercial Restroom Products



Training Comments, Questions, or Suggestions?

Andrew Warnes
Manager – Technical Training
Sloan Valve Company
10500 Seymour Avenue
Franklin Park, IL USA 60131-1259

Office: +1-800-982-5839

E-mail: training@sloan.com

Web: sloan.com



Thank You

